

A simple installation with no need to open the wall or ceiling to run cables. All supporting components can be enclosed in the credenza to provide a beautiful and simple solution.

Features:

- Flush top surface, recessed projector cavity design
- · Extruded aluminum frame creates a support skeleton
- · Pinch-out rear panels to permit fast, easy access to components and wiring
- Built-in Louvers for better air flow to keep equipment cool
- · All supporting components including a speaker system can be enclosed in the credenza to provide a beautiful and simple solution. IR Repeater System required to control projector.
- · Wide variety of bolt-on options and accessories are available







Miami 245S Dual Speaker Grill - X/LG1245SGW/BK



Miami 245 w/Speaker Grill - X/LG1245GW/BK

CHICAGO Black Oak, Grass-Textured Doors



Chicago 245S Dual Speaker Grill - X/LG1245SBO/BK





Chicago 245 w/Speaker Grill - X/LG1245BO/BK

OSLO Black Oak Sides. Black Glass Doors



Oslo 245S Dual Speaker Grill - X/LG1245SBG/BK



Oslo 245 w/Speaker Grill - X/LG1245BG/BK

MIAMI Gloss Warm White



Miami 229S Dual Speaker Grill -X/LG1229SGW/BK



Miami 229 w/ Speaker Grill -X/LG1229GW/BK

SIENA Smooth Black Oak Veneer



Siena 229S Dual Speaker Grill -X/LG1229SBO/BK

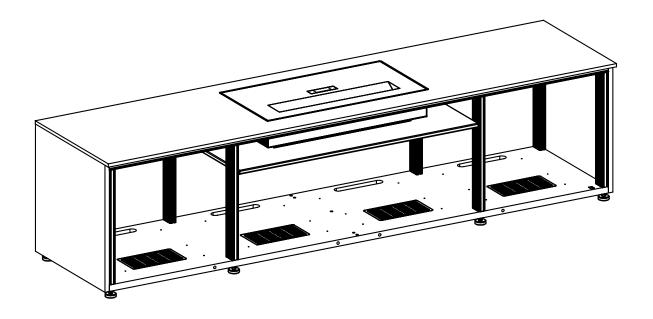


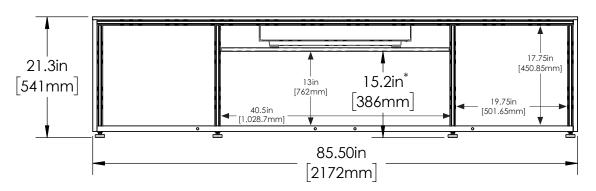
Siena 229 w/ Speaker Grill -X/LG1229BO/BK



Salamander Cabinet Designed for LG 4K UHD Laser Smart Home Theater Cinebeam Projector

2020 Salamander Designs Ltd. The information and designs contained in this drawing proprietary of SALAMANDER DESIGNS and may NOT be reproduced. Specifications subject to change without notice.





^{*} set shelf for projector placement



Model LG HU85LA & HU915Q

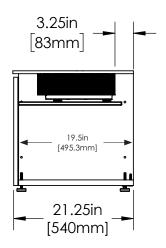
90" Diagonal image:

2.2" from back of projector to front of screen

Model LG HU85LA & HU915Q

120" Diagonal image:

7.2" from back of projector to front of screen





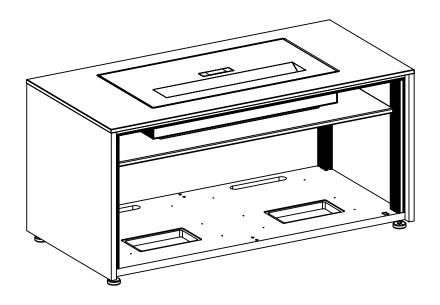


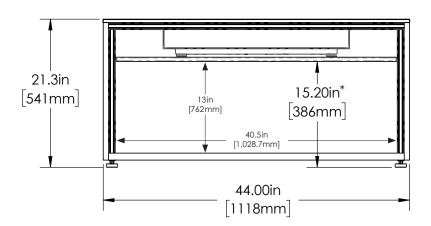




Salamander Cabinet Designed for LG 4K UHD Laser Smart Home Theater Cinebeam Projector

2020 Salamander Designs Ltd. The information and designs contained in this drawing proprietary of SALAMANDER DESIGNS and may NOT be reproduced. Specifications subject to change without notice.





* set shelf for projector placement



Model LG HU85LA & HU915Q

90" Diagonal image:

2.2" from back of projector to front of screen

Model LG HU85LA & HU915Q

120" Diagonal image:

7.2" from back of projector to front of screen

